Name:

Date:



Write three sentences to match the photo.



Use some of these words:		
ecosystem	plant	
frog	pond	
living	rock	
non-living	water	


Read your sentences.

Name:

Date:



Write in the correct words. Use these words:



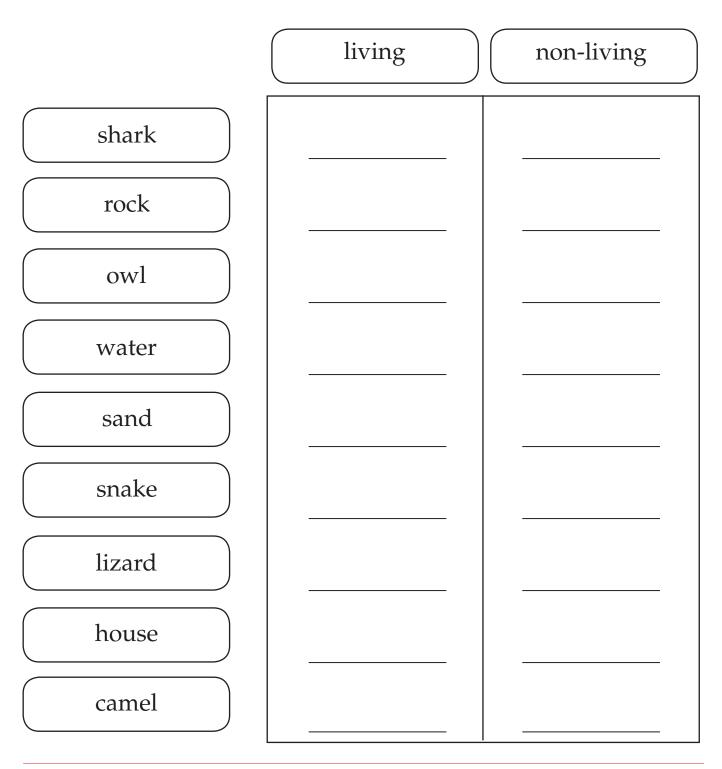
Read the words you wrote.

Name:

Date:



Complete the table using \checkmark in the correct column.



Concept: An ecosystem is all the living and non-living things in an area.


What You Need:

- paper
- pencil, pen, or marker

What You Do:

• Make a chart like this on your paper:

My Ecosystem			
Living Things	How Many?	Non-living Things	How Many?



001



- Go to an open space outside (garden, park, school playground).
- Look at everything around you.
- Record everything you see on the chart.
- Compare your chart with a friend's chart.

What You Should Notice:

There are many things in an ecosystem. Some may be the same as those on your friend's chart.

Explanation:

Explain how one living thing and one non-living thing interacted in your ecosystem.